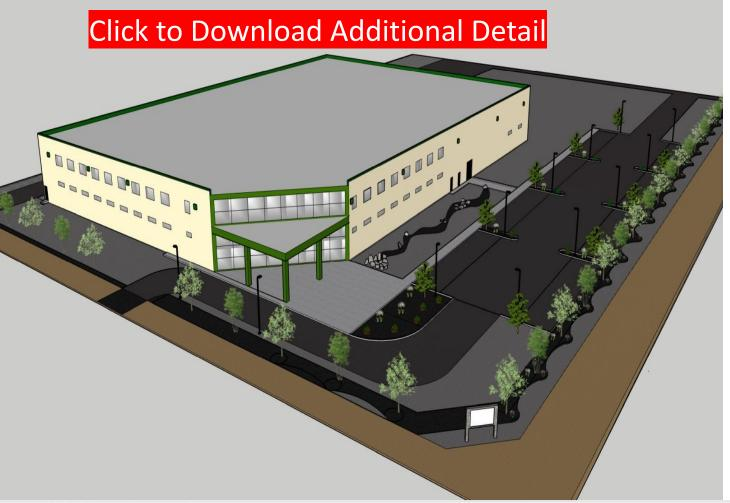
MADISON CHERRY BUILDING - FOR LEASE



Manufacturing and Office Building in Nampa, ID Total SF: 83,800 +/-

First Floor - (areas are approximate)

- > 53,000 sf manufacturing/assembly/Inventory
- > 5,400 sf reception, offices, conference
- > 3,400 sf 60-person training & break room
- 1,200 sf shipping offices & lounge
- Four dock high shipping/receiving doors
- One floor level overhead door (others possible)

Second Floor with Elevator access (approximate areas)

- > 10,000 sf East Office Area
- 10,800 sf North Office Area

Excess Land Available for Storage/Building

Building complete ready for Tenant — other than landscape and turn-Lane is still under construction



Contact: Steve Neighbors | sneighbors@strategicsos.com

Office: (208) 562-4100 | Cell: (208) 863-7007





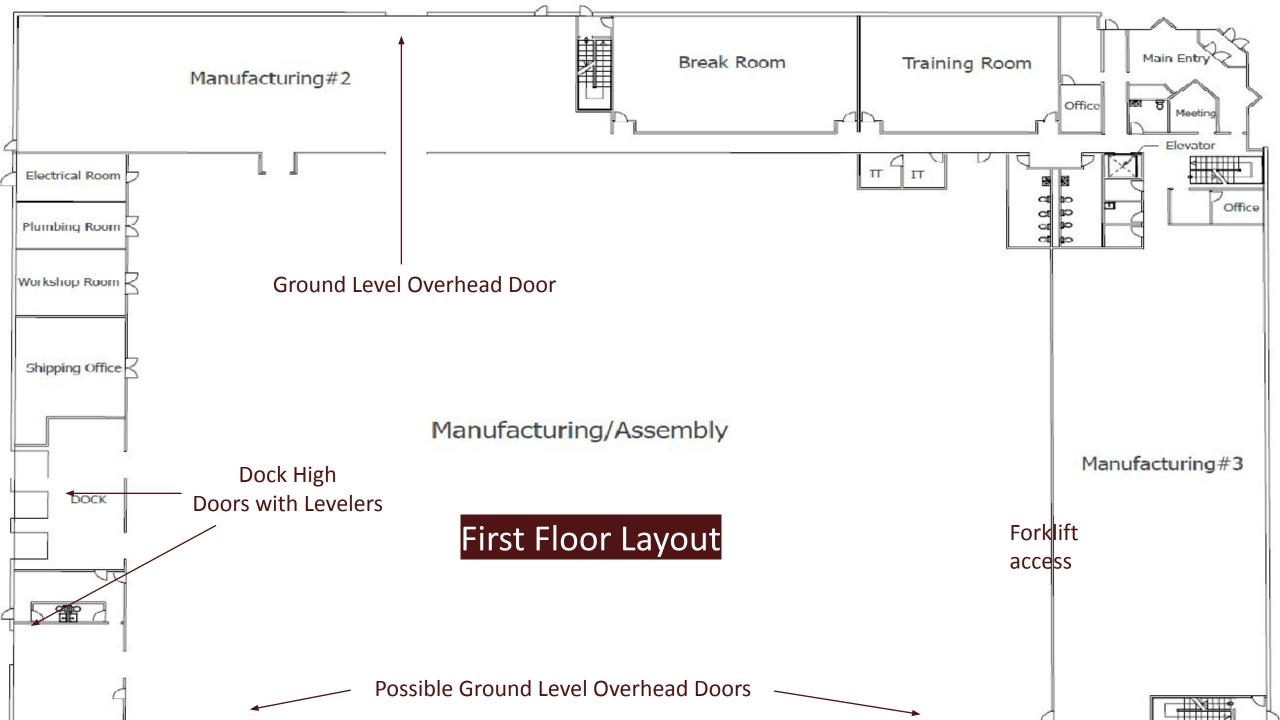
CONSTRUCTION COMPLETED — READY FOR TENANT

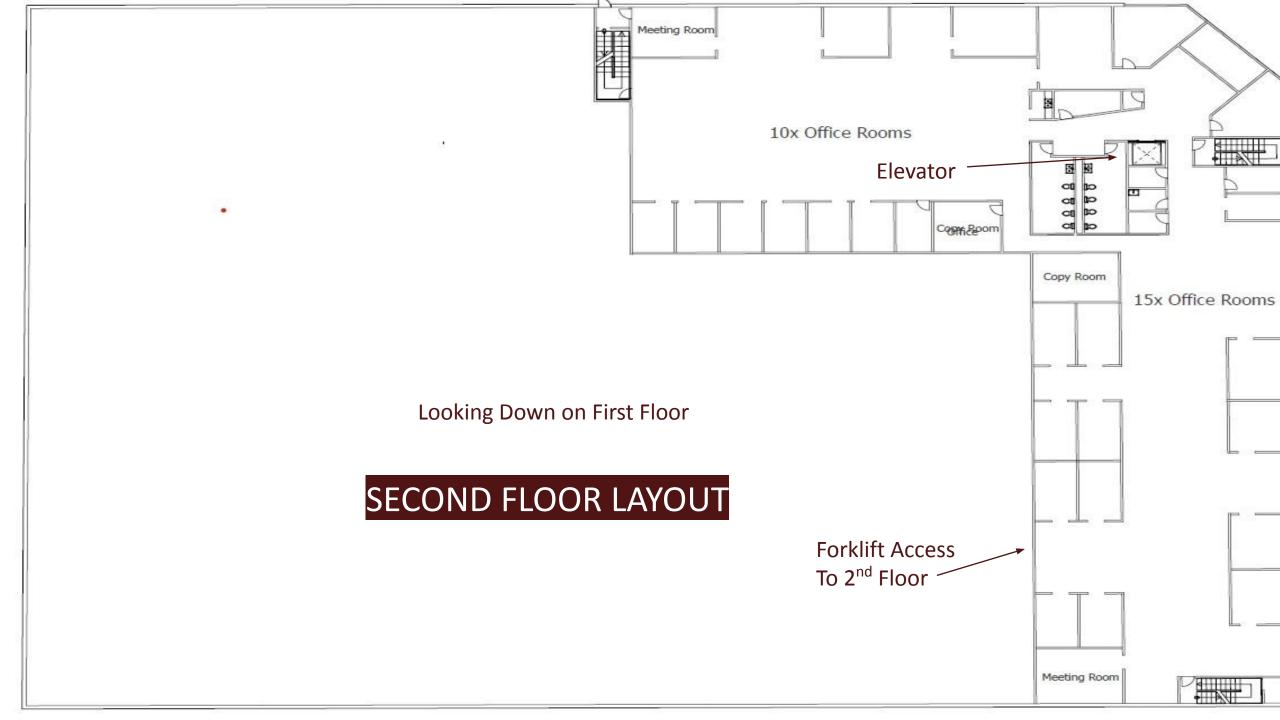

























Located in one of the nations fastest growth areas, multiple access points to 1-84 freeway (1.7 miles)



Strategic Mergers and Acquisitions, LLC

5598 N Eagle Road, Boise Idaho 83713 (208) 562-4100

Steve Neighbors | sneighbors@strategicsos.com | Cell: (208) 863-7007